TB EVENLODE INCOME



MONTHLY FACTSHEET

all data as at 30 November 2017

MANAGER COMMENTARY

The UK stock market fell in November as economic and geopolitical news-flow remained choppy: Trump, North Korea, European politics, US tax cuts and Brexit all filled the newswires. Meanwhile sterling strengthened amidst some relief that London and Brussels seemed to be making progress on negotiations.

Evenlode returned -0.4% compared to -1.0% for the IA UK All Companies sector and -1.7% for the UK market. The most negative contributors were Compass, Burberry and DMGT. Although Compass shares fell the company's final results were reassuring in our view. The full year dividend rose +5.7% and the potential for on-going excess shareholder returns remains high as the balance sheet continues to strengthen. Burberry and DMGT both fell due to earnings downgrades following results. These were driven by increased investment plans at both companies, whilst DMGT is also facing operational headwinds in some end markets and has made some disposals to focus the portfolio. We are positive on the long-term outlook for both holdings and support current management strategies. Importantly, free cash flow generation and balance sheet strength remain healthy (Burberry has no debt and DMGT's balance sheet is now the strongest it has been for twenty years). The most positive contributors to return were Informa, Fidessa, and Sage Group, all of which recently released reassuring updates. Other good performers following results included some of the more recent additions to the portfolio: UBM, Cisco and Howden Joinery.

The fund went 'ex' a third quarter dividend of 1.54p* on 1st December, in-line with the first two quarters and +6.2% year-on-year. Over the medium term, I continue to view moderate real dividend growth as a realistic aspiration for the asset-light businesses on which Evenlode is focused.

*B Income shares, estimated

PERFORMANCE SINCE LAUNCH (%)



CUMULATIVE PERFORMANCE

	YTD	3 Mths	6 Mths	1 Yr	3 Yrs	5 Yrs	Launch ¹
■ Fund²	12.8	2.1	0.6	15.9	42.0	95.7	180.8
■ Sector	10.9	1.6	0.9	15.1	28.4	65.8	108.0
Rank in sector	67/262	81/265	125/265	79/261	38/247	35/236	18/216
Quartile	2	2	2	2	1	1	1

DISCRETE ANNUAL PERFORMANCE

	30/11/17 30/11/16	30/11/16 30/11/15	30/11/15 30/11/14	30/11/14 30/11/13	30/11/13 30/11/12
■ Fund²	15.9	14.3	7.2	10.5	24.7
Sector	15.1	6.3	4.9	3.3	25.1

All performance data used on this factsheet is total return, bid-to-bid, net of UK dividend tax credit, and sourced from Financial Express.

The fund's main unit was changed to B shares on 1 December 2012 to comply with RDR regulation.

- 1. From launch date: 19 October 2009
- 2. TB Evenlode Income B Inc Shares













Tel Email Website +44 (0)20 3195 0076 evenlode@springcapitalpartners.com springcapitalpartners.com

Fund Attributes

- ✓ Emphasis on sustainable real dividend growth
- Focus on companies with high returns on capital and strong free cash-flow
- Low portfolio turnover, long-term holding periods
- Minimum of 80% in UK shares and up to 20% in overseas shares and/or cash
- Invests across the market-cap spectrum

Fund Managers



Hugh launched TB Evenlode Income in October 2009. From 2002 to 2009 Hugh managed several equity income funds at Rathbone Unit Trust Management, having graduated from the University of Edinburgh with a first-class degree in philosophy and mathematics. He

is a fellow of the Chartered Institute

HUGH YARROW Lead Portfolio Manager

for Securities and Investment and holds the Investment Management Certificate.



BEN PETERS Co-manager

Ben has been the investment analyst for TB Evenlode Income since the fund's launch. He became co-manager in December 2012. Ben is a member of the CFA Society of the UK and holds the Investment Management Certificate. He also holds a doctorate from the University of Oxford and a first-class degree from

University College London, both in the field of physics.



CHRIS ELLIOTT Investment Analyst Chris studied Maths and Economics at Cambridge University and then spent 5 years as a senior software engineer at Oxford University Press, before joining Evenlode Investment Management in March 2015. Chris is a member of the

CFA Society of the UK and has successfully passed the examinations for all three levels of the Chartered Financial Analyst qualification.

Key Details

IA Sector	UK All Companies
Launch date³	19 October 2009
Fund value	£1,846.0 million
Holdings	40
Historic yield ⁴	3.20%
Active share	79.49%
Div ex dates	1 Mar, Jun, Sep, Dec
Div pay dates	end Apr, Jul, Oct, Jan

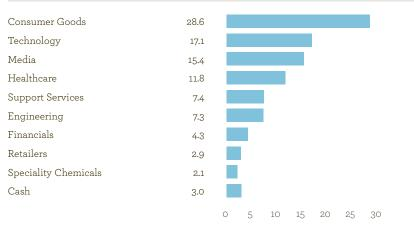
- 3. Evenlode Income was merged through a scheme of arrangement into TB Evenlode Income on 1 September 2017. Performance and dividend history are unaffected.
- 4. The historic yield reflects distributions over the past 12 months as a percentage of the price of the B share class as at the date shown. It does not include any initial charge and investors may be subject to tax on their distributions.

Citywire rating is source & copyright of Citywire. Hugh Yarrow and Ben Peters have been awarded a AAA rating by Citywire for their 3 year risk-adjusted performance for the period 30/11/2014 - 30/11/2017.

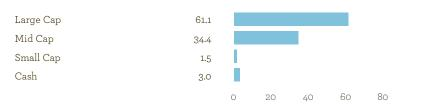
PORTFOLIO ANALYSIS




SECTOR ALLOCATION (%)



SIZE ALLOCATION (%)



GEOGRAPHICAL ALLOCATION (%)



DIVIDENDS

Annual Dividend Payments (B Inc Shares)

•						
Year (to end of February)	2013	2014	2015	2016	2017	
Annual Dividend (pence per share)	5.02	5.57	6.27	6.42	6.65	
Year-on-Year Change	+7.6%	+11.0%	+12.4%	+2.4%	+3.6%	

Income Generated From £100 Initial Investment Over 5 Years (B Inc Shares)

TB Evenlode Income	£25.30
UK Market	£20.42

Source: FT & Financial Express, date of investment 28/02/2012.

TOP TWENTY HOLDINGS (%)

Diageo	8.0	
Unilever	7.9	
Sage Group	4.8	
Compass Group	3.8	
Microsoft	3.4	
Smiths Group	3.4	
Informa	3.3	
Johnson & Johnson	3.1	
AstraZeneca	2.7	
Procter & Gamble	2.6	
GlaxoSmithKline	2.6	
Burberry Group	2.6	
UBM	2.4	
Fidessa Group	2.4	
Jardine Lloyd Thompson	2.3	
PageGroup	2.2	
Victrex	2.1	
Cisco Systems	2.1	
Spectris	2.0	
Ashmore Group	2.0	
Total	65.7	

How to Invest

TB Evenlode Income is available as an OEIC and is also suitable to include in stocks and shares ISAs and SIPPs. You can buy shares in the fund by visiting www.tbaileyfs. co.uk/funds/tb-evenlode-investment-funds; by telephoning the TB Evenlode Investor Dealing Line on 0115 988 8287 (open business days between 9am and 5pm); or through various third parties including Cofunds, Transact, Ascentric, Hargreaves Lansdown, Axa Winterthur, Axa Elevate and Standard Life.

Contact Us

The Long Barn, Chalford Park Barns, Oxford Road, Chipping Norton, Oxon OX7 5QR

01608 695 200 www.evenlodeinvestment.com

Authorised Corporate Director & Administrator: T. Bailey Fund Services Ltd (www.tbaileyfs.co.uk/funds/tb-evenlode-investment-funds)

SHARE CLASS DETAILS	A SHARI	A SHARES (LEGACY)		B SHARES (CLEAN)		C SHARES (INSTITUTIONAL)	
	A ACC	A INC	B ACC	B INC	C ACC	C INC	
SEDOI Codes	BD0B701	RDoR7R2	BDoB7C4	BDoB7Ds	RDoR7F7	BDoB7G8	

OLD OL COUCS	DD OD/91	DD0D/D3	DD OD/C4	DD0D/D3	DDOD/I/	DD OD/GO
Share Price (pence)	269.21	200.55	280.12	208.77	280.85	209.31
Minimum Lump Sum	£1,000		£1,000		£10 million	
Initial Charge	0%		0%		0%	
IFA Legacy Trail Commission	0.5% p.a.		N/A		N/A	
Periodic Charge - Equivalent to OCF ¹	1.40% taken f	rom capital	0.90% taken f	rom capital	0.80% taken f	rom capital
Regular Savings Option Available?	Yes - minimum £50 per month		Yes - minimum £50 per month		No	

^{1.} For full information on the periodic charge please refer to section 7.2 of the full Prospectus

IMPORTANT INFORMATION

TB Evenlode Income is a sub-fund of the TB Evenlode Investment Funds OEIC. Full details of TB Evenlode Income, including risk warnings, are published in the TB Evenlode Investment Funds Prospectus, the TB Evenlode Investment Funds Supplementary Information Document (SID) and the TB Evenlode Income Key Investor Information Documents (KIIDs) which are available on request and at www.evenlodeinvestment.com. TB Evenlode Income is subject to normal stock market fluctuations and other risks inherent in such investments. The value of your investment and the income derived from it can go down as well as up, and you may not get back the money you invested, you should therefore regard your investment as medium-to-long term. As a concentrated portfolio of typically less than 40 investments, TB Evenlode Income carries more risk than a fund spread over a large number of stocks. Investments in overseas equities may be affected by changes in exchange rates, which could cause the value of your investment to increase or diminish. Every effort is taken to ensure the accuracy of the data used in this document but no warranties are given. Evenlode Investment Management Limited is authorised and regulated by the Financial Conduct Authority, No. 767844. T. Bailey Fund Services Limited is authorised and regulated by the Financial Conduct Authority, No. 190293