EVENLODE INCOME

MONTHLY FACTSHEET

all data as at 31 January 2017

MANAGER COMMENTARY

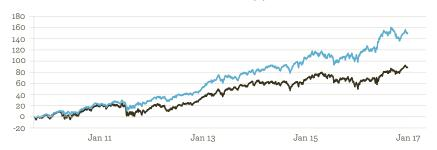
January was mixed for global markets, with the newswires dominated by Donald Trump's inauguration as US president. Investor enthusiasm for the new Trump administration cooled towards the end of the month, with its initial policy focus proving to be more protectionist and less supportive of growth than hoped.

Evenlode rose +0.7% compared to a rise of +0.6% for the IA UK All Companies sector and a fall of -0.3% for the UK market. The strongest contributors to the fund's return were Diageo, Burberry and Pagegroup, all of which were helped by positive trading updates. Diageo produced half year organic sales growth of +5% and healthy cash generation (accompanied by a dividend increase of +5%) whilst Burberry and Page continue to generate resilient performance and good cash flow despite mixed end markets. The most negative contributors were Astrazeneca and Sage Group. Astra underperformed along with the broader pharmaceutical sector as uncertainty regarding future US healthcare policy continued. Sage announced first quarter organic sales growth of +5% (slightly lower than expected, but management reiterated guidance for the full year).

There were no major changes to the portfolio over the month. However, at the margin we continued to top up some of Evenlode's most resilient and repeat-purchase holdings, (Unilever, Diageo, Sage, Compass etc.) which have underperformed in recent months but continue to offer very good long-term dividend growth potential in our view.

It has been a busy few weeks for company results, and approximately two thirds of the Evenlode portfolio has updated the market since the start of the year. Despite a very patchy backcloth for the global economy (both by sector and geography) we are reassured by the fundamental progress that the aggregate portfolio continues to make.

PERFORMANCE SINCE LAUNCH (%)



CUMULATIVE PERFORMANCE

	YTD	3 Mths	6 Mths	1 Yr	3 Yrs	5 Yrs	Launch ¹
■ Fund²	0.7	-0.5	1.7	20.1	41.2	95.7	150.8
■ Sector	0.6	3.8	8.0	17.6	20.5	63.9	88.6
Rank in sector	115/266	260/265	249/265	105/263	7/253	34/240	19/223
Quartile	2	4	4	2	1	1	1

DISCRETE ANNUAL PERFORMANCE

	31/01/17 31/01/16	31/01/16 31/01/15	31/01/15 31/01/14	31/01/14 31/01/13	31/01/13 31/01/12
■ Fund²	20.1	1.4	15.9	16.3	19.2
■ Sector	17.6	-3.3	5.9	16.3	17.0

All performance data used on this factsheet is total return, bid-to-bid, net of UK dividend tax credit, and sourced from Financial Express.

The fund's main unit was changed to B shares on 1 December 2012 to comply with RDR

- 1. From launch date: 19 October 2009
- 2. Evenlode Income B Inc Shares











Please contact Spring Capital Partners, in the first instance.



Tel Email Website +44 (0)20 3195 0076 evenlode@springcapitalpartners.com springcapitalpartners.com



Fund Attributes

- Emphasis on sustainable real dividend growth
- Focus on companies with high returns on capital and strong free cash-flow
- Low portfolio turnover, long-term holding periods
- Minimum of 80% in UK shares and up to 20% in overseas shares and/or cash
- Invests across the market-cap spectrum

Fund Managers



Hugh launched Evenlode Income in October 2009. From 2002 to 2009 Hugh managed several equity income funds at Rathbone Unit Trust Management, having graduated from the University of Edinburgh with a first-class degree in philosophy and mathematics. He

HUGH YARROW Lead Portfolio Manager

is a fellow of the Chartered Institute for Securities and Investment and holds the Investment Management Certificate.



BEN PETERS Co-manager

Ben has been the investment analyst for Evenlode Income since the fund's launch. He became co-manager in December 2012. Ben is a member of the CFA Society of the UK and holds the Investment Management Certificate. He also holds a doctorate from the University of Oxford

and a first-class degree from University College London, both in the field of physics.



CHRIS ELLIOTT Investment Analyst

Chris studied Maths and Economics at Cambridge University and then spent 5 years as a senior software engineer at Oxford University Press, before joining Evenlode Income in March 2015. Chris is a member of the CFA Society of the UK

and has successfully passed the examinations for all three levels of the Chartered Financial Analyst qualification.

Key Details

IA Sector	UK All Companies
Launch date	19 October 2009
Fund value	£1,176.0 million
Holdings	37
Historic yield³	3.4%
Active share	81.32%
Div ex dates	1 Mar, Jun, Sep, Dec
Div pay dates	end Apr, Jul, Oct, Jan

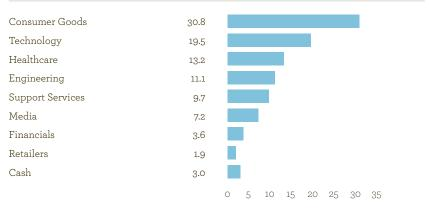
3. The historic yield reflects distributions over the past 12 months as a percentage of the price of the B share class as at the date shown. It does not include any initial charge and investors may be subject to tax on their distributions.

Citywire rating is source & copyright of Citywire. Hugh Yarrow and Ben Peters have been awarded a AA rating by Citywire for their 3 year risk-adjusted performance for the period 31/01/2014 - 31/01/2017.

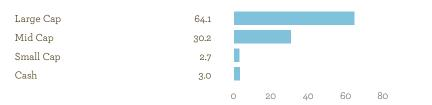
PORTFOLIO ANALYSIS




SECTOR ALLOCATION (%)



SIZE ALLOCATION (%)



GEOGRAPHICAL ALLOCATION (%)



DIVIDENDS

Annual Dividend Payments (B Inc Shares)

Year (to end of February)	2012	2013	2014	2015	2016	
Annual Dividend (pence per share)	4.66	5.02	5.57	6.27	6.42	
Year-on-Year Change	+7.6%	+7.6%	+11.0%	+12.4%	+2.4%	

INCOME GENERATED FROM £100 INITIAL INVESTMENT OVER 5 YEARS (B INC SHARES)

Evenlode Income	£25.39
IIK Market	£18.76

Source: FT & Financial Express, date of investment 01/02/2011.

TOP TWENTY HOLDINGS (%)

Total	71.9	
Aveva Group	2.1	
Jardine Lloyd Thompson	2.2	
Imperial Brands	2.3	
Victrex	2.3	
Fidessa Group	2.4	
Informa	2.4	
WS Atkins	2.5	
PageGroup	2.6	
Burberry Group	2.8	
Compass Group	3.0	
Spectris	3.1	
Smiths Group	3.4	
Procter & Gamble	3.5	
Johnson & Johnson	3.7	
AstraZeneca	4.3	
Sage Group	4.5	
GlaxoSmithKline	4.6	
Microsoft	5.0	
Diageo	7.5	
Unilever	7.7	

How to Invest

Evenlode Income is available as an OEIC and is also suitable to include in stocks and shares ISAs and SIPPs. You can buy shares in the fund by visiting www.tbaileyfs. co.uk/funds/tb-wise-investment-funds; by telephoning the TB Wise Investor Dealing Line on 0115 988 8258 (open business days between 9am and 5pm); or through various third parties including Cofunds, Transact, Ascentric, Hargreaves Lansdown, Axa Winterthur, Axa Elevate and Standard Life.

Contact Us

The Long Barn, Chalford Park Barns, Oxford Road, Chipping Norton, Oxon OX7 5QR

01608 646 738 www.evenlodeinvestment.com

Authorised Corporate Director & Administrator: T. Bailey Fund Services Ltd (www.tbaileyfs.co.uk/funds/tb-wise-investment-funds)

SHARE CLASS DETAILS	A SHARES (LEGACY)		B SHARES (CLEAN)		C SHARES (INSTITUTIONAL)	
	A ACC	A INC	B ACC	BINC	C ACC	C INC
SEDOL Codes	B42KPP5	B42KJH5	B4oSMR2	B40Y5R1	BWTN5R5	BWT6GM6
Share Price (pence)	241.44	184.65	250.18	191.43	250.61	191.76
Minimum Lump Sum £1000		£1000		£10 million		
Initial Charge	0%		0%		0%	
IFA Legacy Trail Commission	0.5% p.a.		N/A		N/A	
Periodic Charge - Equivalent to OCF ¹	1.45% taken from capital		0.95% taken from capital		0.85% taken from capital	
Regular Savings Option Available?	Yes - minimum £50 per month		Yes - minimum £50 per month		No	

^{1.} For full information on the periodic charge please refer to section 7.2 of the full Prospectus

IMPORTANT INFORMATION

Evenlode Income is a sub-fund of the TB Wise OEIC. Full details of the TB Wise Funds, including risk warnings, are published in the TB Wise Funds Prospectus, the TB Wise Supplementary Information Document (SID) and the TB Wise Key Investor Information Documents (KIIDs) which are available on request and at www.evenlodeinvestment.com. The TB Wise Funds are subject to normal stock market fluctuations and other risks inherent in such investments. The value of your investment and the income derived from it can go down as well as up, and you may not get back the money you invested, you should therefore regard your investment as medium-to-long term. As a concentrated portfolio of typically less than 40 investments, Evenlode Income carries more risk than a fund spread over a large number of stocks. The fund has the ability to invest in derivatives for the purposes of EPM, which may restrict gains in a rising market. Investments in overseas equities may be affected by changes in exchange rates, which could cause the value of your investment to increase or diminish. Every effort is taken to ensure the accuracy of the data used in this document but no warranties are given. Wise Investments Limited is authorised and regulated by the Financial Conduct Authority, No. 190293.

Evenlode is a trading brand of Wise Investments Limited.