EVENLODE INCOME

MONTHLY FACTSHEET

all data as at 31 October 2016

MANAGER COMMENTARY

The UK stock market rallied sharply in the first few days of September before losing most of these gains during the rest of the month. Political uncertainty remained high thanks to twists and turns in both the build-up to the US election and Brexit-related developments. Bond yields rose, with inflation data (particularly in the UK) picking up somewhat.

Evenlode rose +0.5% compared to +0.5% for the UK market and +0.4% for the UK All Companies sector. The most positive contributors to fund performance were Microsoft and Victrex. Microsoft released strong first quarter results, reporting particularly good progress in its cloud offering. Victrex also released a reassuring trading update. Despite headwinds in some of its end markets, Victrex continues to generate strong cash flows whilst steadily investing in long-term growth. The most negative contributors to performance were Unilever and Astrazeneca. Unilever shares fell following third quarter results that demonstrated a very mixed consumer environment globally. Shares in Astrazeneca fell following some negative newsflow from Astrazeneca's head and neck cancer pipeline. We continue to view both Unilever and Astrazeneca as attractive long-term investments (currently yielding approximately 3.5% and 5% respectively).

The most significant change to the portfolio during the month was the removal of SABMiller following its takeover. Elsewhere we topped up several existing positions including Unilever, Fidessa, Page Group and EMIS. Our focus remains on biasing the portfolio towards companies that enjoy a strong competitive position, robust balances sheets and good potential for long-term growth in cash flows. Despite a difficult backdrop, these characteristics give us confidence in the fund's ability to continue producing a healthy dividend stream to investors.

PERFORMANCE SINCE LAUNCH (%)



CUMULATIVE PERFORMANCE

	YTD	3 Mths	6 Mths	1 Yr	3 Yrs	5 Yrs	Launch ¹
■ Fund²	18.5	2.2	14.7	21.4	42.7	100.2	152.1
■ Sector	7.3	4.0	8.5	7.9	15.7	60.5	81.6
Rank in sector	9/267	198/269	8/268	2/266	5/252	19/241	13/226
Quartile	1	3	1	1	1	1	1

DISCRETE ANNUAL PERFORMANCE

	31/10/16 31/10/15	31/10/15 31/10/14	31/10/14 31/10/13	31/10/13 31/10/12	31/10/12 31/10/11
■ Fund²	21.4	9.2	7.7	24.7	12.5
■ Sector	7.9	6.9	0.4	26.6	9.6

All performance data used on this factsheet is total return, bid-to-bid, net of UK dividend tax credit, and sourced from Financial Express.

The fund's main unit was changed to B shares on 1 December 2012 to comply with RDR

- 1. From launch date: 19 October 2009
- 2. Evenlode Income B Inc Shares













Tel Email Website +44 (0)20 3195 0076 evenlode@springcapitalpartners.com springcapitalpartners.com



Fund Attributes

- Emphasis on sustainable real dividend growth
- Focus on companies with high returns on capital and strong free cash-flow
- Low portfolio turnover, long-term holding periods
- Minimum of 80% in UK shares and up to 20% in overseas shares and/or cash
- Invests across the market-cap spectrum

Fund Managers



Hugh launched Evenlode Income in

October 2009. From 2002 to 2009 Hugh managed several equity income funds at Rathbone Unit Trust Management, having graduated from the University of Edinburgh with a first-class degree in philosophy and mathematics. He

HUGH YARROW Lead Portfolio Manager

is a fellow of the Chartered Institute for Securities and Investment and holds the Investment Management Certificate.



BEN PETERS Co-manager

Ben has been the investment analyst for Evenlode Income since the fund's launch. He became co-manager in December 2012. Ben is a member of the CFA Society of the UK and holds the Investment Management Certificate. He also holds a doctorate from the University of Oxford

and a first-class degree from University College London, both in the field of physics.



CHRIS ELLIOTT Investment Analyst

Chris studied Maths and Economics at Cambridge University and then spent 5 years as a senior software engineer at Oxford University Press, before joining Evenlode Income in March 2015. Chris is a member of the CFA Society of the UK

and has successfully passed the examinations for all three levels of the Chartered Financial Analyst qualification.

Key Details

IA Sector	UK All Companies
Launch date	19 October 2009
Fund value	£1,101.0 million
Holdings	38
Historic yield³	3.4%
Active share	80.18%
Div ex dates	1 Mar, Jun, Sep, Dec
Div pay dates	end Apr, Jul, Oct, Jan

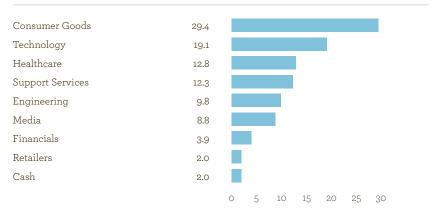
3. The historic yield reflects distributions over the past 12 months as a percentage of the price of the B share class as at the date shown. It does not include any initial charge and investors may be subject to tax on their distributions.

Citywire rating is source & copyright of Citywire. Hugh Yarrow and Ben Peters have been awarded a AAA rating by Citywire for their 3 year risk-adjusted performance for the period 31/10/2013 - 31/10/2016.

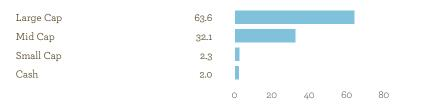
PORTFOLIO ANALYSIS




SECTOR ALLOCATION (%)



SIZE ALLOCATION (%)



GEOGRAPHICAL ALLOCATION (%)



DIVIDENDS

Annual Dividend Payments (B Inc Shares)

Year (to end of February)	2012	2013	2014	2015	2016	
Annual Dividend (pence per share)	4.66	5.02	5.57	6.27	6.42	
Year-on-Year Change	+7.6%	+7.6%	+11.0%	+12.4%	+2.4%	

INCOME GENERATED FROM £100 INITIAL INVESTMENT OVER 5 YEARS (B INC SHARES)

Evenlode Income	£23.75
IJK Market	£19.14

Source: FT & Financial Express, date of investment 01/02/2011.

TOP TWENTY HOLDINGS (%)

Diageo	6.8
Unilever	6.5
Microsoft	5.1
Sage Group	4.8
AstraZeneca	4.4
GlaxoSmithKline	4.3
Johnson & Johnson	4.1
Procter & Gamble	3.8
Smiths Group	3.3
Compass Group	2.7
Burberry Group	2.7
Spectris	2.7
Informa	2.6
Imperial Brands	2.5
Daily Mail & General Trust	2.4
WS Atkins	2.4
Paypoint	2.4
Jardine Lloyd Thompson	2.3
Fidessa Group	2.3
IG Group	2.3
Total	70.4

How to Invest

Evenlode Income is available as an OEIC and is also suitable to include in stocks and shares ISAs and SIPPs. You can buy shares in the fund by visiting www.tbaileyfs. co.uk/funds/tb-wise-investment-funds; by telephoning the TB Wise Investor Dealing Line on 0115 988 8258 (open business days between 9am and 5pm); or through various third parties including Cofunds, Transact, Ascentric, Hargreaves Lansdown, Axa Winterthur, Axa Elevate and Standard Life.

Contact Us

The Long Barn, Chalford Park Barns, Oxford Road, Chipping Norton, Oxon OX7 5QR

01608 646 738 www.evenlodeinvestment.com

Authorised Corporate Director & Administrator: T. Bailey Fund Services Ltd (www.tbaileyfs.co.uk/funds/tb-wise-investment-funds)

SHARE CLASS DETAILS	A SHARES (LEGACY)		B SHARES (CLEAN)		C SHARES (INSTITUTIONAL)	
	A ACC	A INC	B ACC	BINC	C ACC	C INC
SEDOL Codes	B42KPP5	B42KJH5	B4oSMR2	B40Y5R1	BWTN5R5	BWT6GM6
Share Price (pence)	243.03	187.35	251.51	193.98	251.88	194.27
Minimum Lump Sum	£1000		£1000		£10 million	
Initial Charge	0%		0%		0%	
IFA Legacy Trail Commission	0.5% p.a.		N/A		N/A	
Periodic Charge - Equivalent to OCF ¹	1.45% taken from capital		0.95% taken from capital		0.85% taken from capital	
Regular Savings Option Available?	Yes - minimum £50 per month		Yes - minimum £50 per month		No	

^{1.} For full information on the periodic charge please refer to section 7.2 of the full Prospectus

IMPORTANT INFORMATION

Evenlode Income is a sub-fund of the TB Wise OEIC. Full details of the TB Wise Funds, including risk warnings, are published in the TB Wise Funds Prospectus, the TB Wise Supplementary Information Document (SID) and the TB Wise Key Investor Information Documents (KIIDs) which are available on request and at www.evenlodeinvestment.com. The TB Wise Funds are subject to normal stock market fluctuations and other risks inherent in such investments. The value of your investment and the income derived from it can go down as well as up, and you may not get back the money you invested, you should therefore regard your investment as medium-to-long term. As a concentrated portfolio of typically less than 40 investments, Evenlode Income carries more risk than a fund spread over a large number of stocks. The fund has the ability to invest in derivatives for the purposes of EPM, which may restrict gains in a rising market. Investments in overseas equities may be affected by changes in exchange rates, which could cause the value of your investment to increase or diminish. Every effort is taken to ensure the accuracy of the data used in this document but no warranties are given. Wise Investments Limited is authorised and regulated by the Financial Conduct Authority, No. 190293.

Evenlode is a trading brand of Wise Investments Limited.